## Year 1 - Phonics Monday 8<sup>th</sup> February to Friday 12<sup>th</sup> February

We will be using the following website for phonics: www.phonicplay.co.uk

The username is: cpsphonics and the password is: segment

Espresso is also a very useful resource for phonics. Once you have logged in, search for '*Polly's Phonics*' on Espresso to hear the different sounds being said. <u>Username:</u> **Student21079** <u>Password:</u> **colindale** 

This week we will be learning the phoneme 'ue' and all the different graphemes for it:

ue (glue) u\_e (cube) ew (new) u (uniform)

Monday - ue		
Learn	Practise	Apply
Print off the word search below.	Use the following words and write them in	Read the sentences below:
Can you find all the 'ue' words?	sentences:	<ol> <li>My brother and sister</li> </ol>
Remember to segment and blend	glue	sometimes argue.
them if you need to.	tissue	2. I used glue to make my
	blueberry	model.
	blue	
	statue	
Tuesday - u_e		
Learn	Practise	Apply
Click on the link and play Picnic on	Look at the Phase 5 Real and	Write these words in sentences:
Pluto:	Nonsense words u_e sheet below.	June
https://www.phonicsplay.co.uk/me		flute
mberonly/PicnicOnPluto.html	Identify which are the	cute
	real words and which are	huge
Choose phase 5 then u_e words.	the nonsense/fake words.	
Remember to use your phonics to	Practise reading all of	Extension: Can you draw a picture
sound out the words and then	them. Colour the real	to go with each sentence?
decide if they are real or	words in one colour and the	
nonsense/fake words.	nonsense/fake words a	
	different colour.	
Wednesday - ew		
Learn	Practise	Apply
Click on the link and play Buried	Write the following words on	Have a go at the postcard
Treasure:	separate pieces of paper. Then	phoneme spotter below. You can
https://new.phonicsplay.co.uk/res	cut each word up into phonemes	do this by printing off the sheet
ources/phase/	(each sound), mix the pieces up	below or just looking at it online.
<u>2/buried-treasure</u>	and put back together like a	Which words can you find that
	puzzle.	have the 'ew' phoneme in them?
Choose phase 5 then ew words.	new	Make a list of all the different
Remember to use your phonics to	stew	words you can see.
sound out the words and then	nephew	
decide if they are real or	screw	
nonsense/fake words.	E	
	Extension: Write a	
	sentence for each word.	

Thursday - u		
Learn	Practise	Apply
Click on the link and play Cheeky Chimp: https://www.phonicsplay.co.uk/me mber- only/CheekyChimps.html Choose phase 5 then u words. Think about which words use the 'u' to say 'y/oo', e.g. Unicorn does	Write the words for these pictures:	Write these words in a sentence:  uniform human unicorn music  Extension: Can you use the word
<u>but</u> bush does not.		'and' in your sentences?
Friday - all graphemes		
Learn	Practise	Apply

Complete the spelling activity below.

Remember you can also log onto Phonics Play at any time and use the games and challenges on there as well.

## ue

```
      n
      c
      t
      i
      s
      s
      u
      e
      v
      o
      a
      r

      i
      b
      c
      x
      t
      u
      u
      g
      l
      u
      e
      t

      r
      b
      l
      b
      e
      q
      u
      e
      g

      s
      o
      u
      u
      s
      r
      h
      a
      r
      b
      w
      t

      t
      a
      e
      x
      e
      h
      i
      t
      u
      l
      e
      l

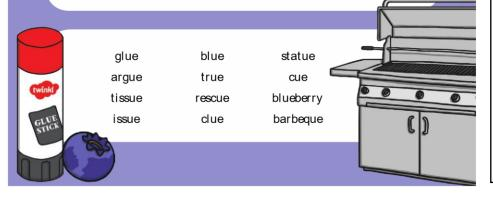
      u
      g
      t
      f
      f
      w
      s
      b
      r
      u
      r
      s

      u
      g
      t
      f
      f
      g
      t
      f
      c
      e
      e
      w
      y

      u
      g
      t
      f
      g
      t
      f
      c
      e
      g
      g

      u
      g
      t
      f
      g
      g
      t
      f
      c
      e
      g
      g

      u
      g
      g
      g
```



Colour by Phonics Phase 5 Real and Nonsense Words for u-e There are many different words spelt with 'u-e'. Can you spot which words are real and which are nonsense below? Fill in your key with a different colour for real words and nonsense words then colour in the correct boxes below. Real Words Nonsense Words splude strume drume tube flume blute trute cute flute huge mule chude fute fuse june thrute aglume jume plume cube

Dear Andrew,

I am having a great time staying at my granny's house for a few days. I planted some seeds last time I was here and I can't believe how much the plants grew! I also went fishing in the pond and found a newt.

Granny needed help to put up a shelf, so I held all the screws. Then, we played cricket and I threw the ball really far! I knew I could do it!

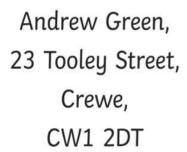
For dinner, Granny made a yummy vegetable stew. After dinner, we had a cake with a candle on top and I blew it out.

It was a busy day and the time just flew by.

I look forward to seeing you soon.

Lots of love,

Stewart x

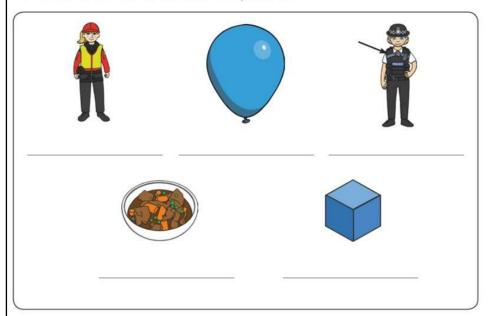


## **Spelling Activity**

1. Just add 'ew', 'ue', u\_e' or 'u'!

n\_\_\_ tr\_\_ gr\_\_ resc\_\_ st\_\_ h\_\_g\_ d\_\_ c\_\_b\_ bl\_\_ \_\_niform

2. Write the correct words under the pictures.



3. Now pick 2 words from the word box. Write one sentence for each word. Don't forget capital letters and full stops!